

INSTRUCTION BULLETIN

No. 9008935 Machine: T16 Published: 04-2011 Rev. 00

NOTE: DO NOT DISCARD the Parts List from the Instruction Bulletin. Place the Parts List in the appropriate place in the machine manual for future reference. Retaining the Parts List will make it easier to reorder individual parts and will save the cost of ordering an entire kit.

NOTE: Numbers in parenthesis () are reference numbers for parts listed in Bill of Materials.


Installation instructions for kit number 9008936

SYNOPSIS:

This kit contains the parts needed to replace the rear squeegee vacuum hose on T16 scrubbers not equipped with the optional vacuum wand assembly. Please follow step-by-step instructions.

SPECIAL TOOLS / CONSIDERATIONS: NONE

(Estimated time to complete: 15 minutes)



PROTECT THE ENVIRONMENT

Please dispose of packaging materials, old machine components, and hazardous fluids in an environmentally safe way according to local waste disposal regulations.

Always remember to recycle.

PREPARATION:

1. Park the machine on a clean level surface, turn off the machine, and remove the key.

FOR SAFETY: Before leaving or servicing machine, stop on level surface, turn off machine, and remove key.

INSTALLATION:

- 1. Remove the existing vacuum hose from the machine. Discard the vacuum hose.
- Install the Velcro[®] strap (2) onto the end of the vacuum hose (1) with the cuff. Refer to Fig. 1.




FIG. 1

VELCRO[®] is a registered trademark of Velcro Industries B.V.

3. Loop the vacuum hose (1) and use the Velcro strap (2) secure the loop in the hose. Refer to Fig. 2.




FIG. 2

4. Install the vacuum hose (2) onto the machine rear squeegee and the back of the recovery tank. Refer to Fig. 3.





5. Adjust the loop in the vacuum hose (2) so it does not inhibit the rear squeegee from raising or lowering.

Bill Of Materials For Hose Kit, Sqge, Rplmt - 9008936

	Ref.	Tennant Part No.	Description	Qty.
∇		9008936	Hose Kit, Sqge, Rplmt	1
	1	1068092	Hose, Vacuum, 1.75ID X 073.6L, 2Cuff	1
	2	1067964	Strap, Velcro, 25.0	1
_				

TENNANT COMPANY P. O. Box 1452 Minneapolis, MN 55440-1452